


## Submersible Pump Model FA10.82E with 4 Pole, 1740 RPM Motor and Single Vane Impeller

## Project Name: \_\_\_\_\_

*Project Manager:* Chris Harnevious, Order Management *Prepared By:* Ray Herndon, Order Management

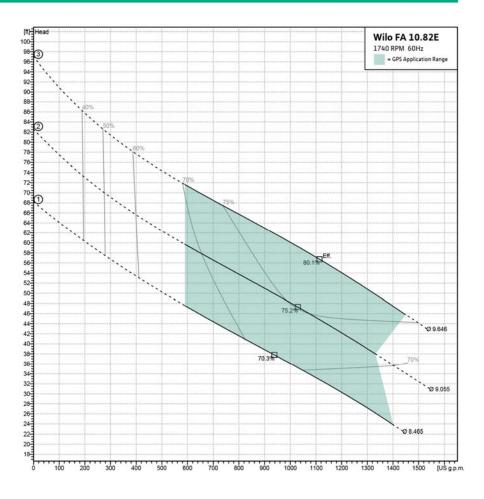


WILO USA LLC 86 Genesis Parkway Thomasville, GA 31792



### FA 10.82E - 4 pole, 1740 RPM, Non-clog Vane Type







Installation Type		
Installation Type	Wet Pit	
	Dry Pit	
Voltage	230v	
	460v	
Suction Size	6"	
Discharge Size	4"	

\*208v available – Must be pre-approved by Wilo in order to qualify for GPS.

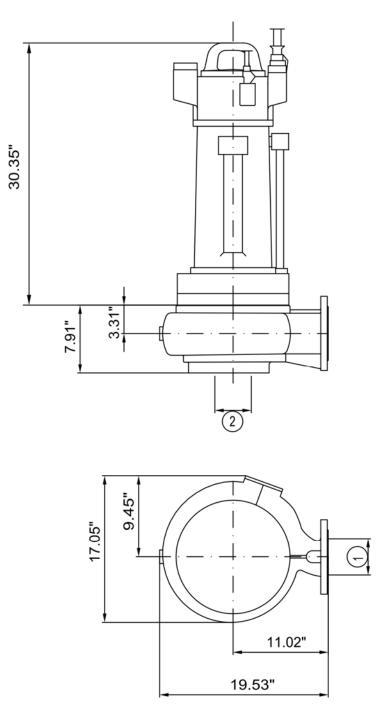
Materials of Construction		
Volute	ASTM A48 Class 30 Cast Iron	
Impeller	ASTM A48 Class 30 Cast Iron	
Volute Wear Ring	AISI 304 Stainless Steel	
Impeller Wear Ring	AISI 329 Duplex Stainless Steel	

WILO USA LLC 86 Genesis Parkway Thomasville, GA 31792

Impeller Number	Impeller Diameter		Motor HP
	in	mm	
1	8.465	215	15.5
2	9.055	230	25
3	9.646	245	25



FA 10.82E, FK202-4/17K

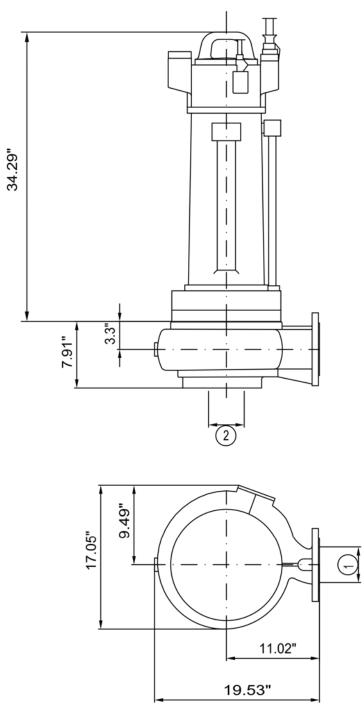


1. DN 100, PN 10 / ANSI B16.1, Class 125, Size 4 2. DN 150, PN 10 / ANSI B16.1, Class 125, Size 6

WILO USA LLC 86 Genesis Parkway Thomasville, GA 31792



FA 10.82E, FK202-4/27k



1. DN 100, PN 10 / ANSI B16.1, Class 125, Size 4 2. DN 150, PN 10 / ANSI B16.1, Class 125, Size 6

WILO USA LLC 86 Genesis Parkway Thomasville, GA 31792



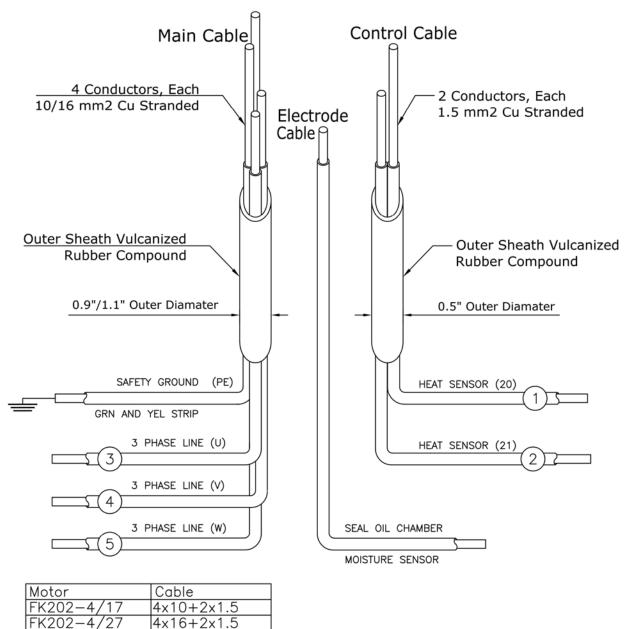
## **Electrical Cables**

Model FA 10.82E with FK202-4/17 motor equipped

with NSSHOU 4x10+2x1.5 cable -OR-

FK202-4/27 motor equipped with NSSHOU 4x16

+2x1.5

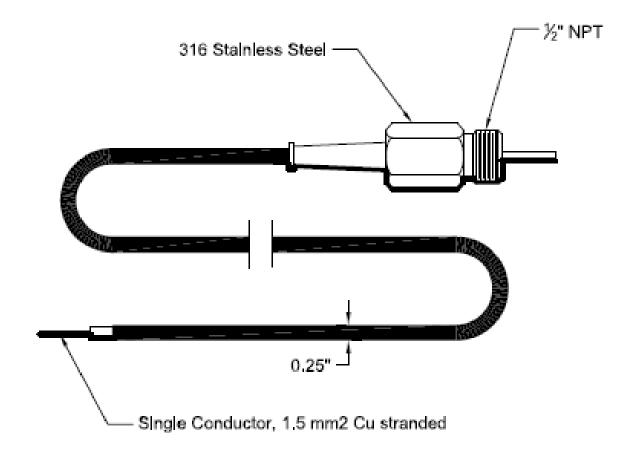


	4x10+2x1.
FK202-4/27	4x16+2x1.

WILO USA LLC 86 Genesis Parkway Thomasville, GA 31792



## **Moisture Sensor Pencil Electrode**



## Notes:

- 1. Maximum 18 amps; actual 0.005 Amps
- 2. Maximum 1000V: actual <20V
- 3. Dedicated relay required for proper operation.
- 4. Dedicated condult recommended for molsture probe cable.
- 5. Optional lengths available.
- 6. refer to the following sheets for additional technical data.



# product data (carboline

#### Selection & Specification Data Cycloaliphatic Amine Epoxy TE **Generic Type** Description Highly chemical resistant epoxy mastic coating with exceptionally versatile uses in all industrial markets. Self-priming and suitable for application over most existing coatings, and tightly adherent to rust. Serves as stand-alone system for a variety of chemical environments and is also designed for various immersion conditions Features Excellent chemical resistance Surface tolerant characteristics · Conventional and low-temperature versions Self-priming and primer/finish capabilities Very good abrasion resistance VOC compliant to current AIM regulations Suitable for use in USDA inspected facilities Refer to Carboline Color Guide. Certain colors may Color require multiple coats for hiding. Note: The low temperature formulation will cause most colors to yellow or discolor more than normal in a short period of time. Gloss Finish Self-priming. Primers May be coated with Acrylics, Epoxies, or Topcoats Polyurethanes depending on exposure and need. 0.0 - 10.0 mils (0.0 - 254 microns) per coat **Dry Film** 4.0 - 6.0 mils (102 - 152 microns) per coat Thickness 6.0-8.0 mils (150-200 microns) over light rust and for uniform gloss o inorganic zincs. Don't exceed 10 mils (250 microns) in a single cost. Excessive film thickness over inorganic zincs may increase damage during shipping or erection. Solids Content By Volume 75% +/- 2% Theoretical 1203 ft<sup>2</sup> at 1 mil (30 m<sup>2</sup>/l at 25 microns) **Coverage Rate** 301 ft<sup>2</sup> at 4 mils (7 m<sup>2</sup>/l at 100 microns) 120 ft<sup>2</sup> at 10 mils (3 m<sup>2</sup>/l at 250 microns) Allow for loss in mixing and application. Thinner 2 13oz/gal=2.2lbs/gal (271g/l) Thinner 2 7oz/gal=2.0lbs/gal (250g/l) VOC Values Thinner 33 16oz/gal=2.3lbs/gal (285g/l) Thinner 33 7oz/gal=2.0lbs/gal (250g/l) As Supplied 1.7lbs/gal (214 g/l) "Use Thinner #76 up to 8 oz/gal for 890 where non-photochemically reactive solvents are required. 250 °F (121 °C) Dry Temp. Continuous: Non-Continuous: 300 °F (149 °C) Resistance Discoloration and loss of gloss is observed above 200°F(93°C) Limitations Do not apply over latex coatings. For immersion projects use only factory made material in special colors. Consult Technical Service for specifics.

#### Substrates & Surface Preparation General Surfaces must be clean and dry. Remove dirt, dust, oil and all other contaminant. Immersion: SSPC-SP10 Steel Non-immersion: SSPC-SP6 1.5-3.0 mils (38-75 microns) SSPC-SP2 or SP3 are suitable cleaning methods for mild environments. Galvanized Steel Prime with specific Carboline primers as recommended by your Carboline Sales Representative. Refer to the specific primer's Product Data Sheet for requirements. Concrete or CMU Concrete must be cured 28 days at 75°F (24°C) and 50% relative humidity or equivalent. Prepare surfaces in accordance with ASTM D4258 Surface Cleaning of Concrete and ASTM D4259 Abrading Concrete. Voids in concrete may require surfacing. Mortar joints should be cured a min of 15 days. Drywall & Plaster Joint compound and plaster should be fully cured prior to coating application. Previously Painted Lightly sand or abrade to roughen surface and degloss Surfaces the surface. Existing paint must attain a minimum 3B rating in accordance with ASTM D3359 "X-Scribe" adhesion test.

Carboguard<sup>®</sup> 890

#### Performance Data

Test Method	System	Results		
ASTM B 117 Salt Fog	Blasted Steel 2 cts. 890	No effect on plane, rust in scribe. 1/16" undercutting at scribe after 2000 hours		
ASTM B117 Salt Fog	Blasted Steel 1 ct. IOZ 1 ct 890	No effect on plane, no rust in scribe and no undercutting after 4000 hours		
ASTM D 4060 Abrasion	Blasted Steel 1 ct Epoxy Pr. 1 ct 890	85 mg. loss after 1000 cycles, CS17 wheel 1000 gm. load		
ASTM D1735 Water Fog	Blasted Steel 1 ct. Epoxy Pr. 1 ct. 890	No blistering, rusting or delamination after 2800 hours		
ASTM D2488 Scrub Resistance	Blasted Steel 1 ct. 890	93% gloss retained after 10,000 cycles w/ liquid scrub medium		
ASTM D3359 Adhesion	Blasted Steel 1 ct 890	5A		
ASTM D3363 Pencil Hardness	Blasted Steel 2 cts 890	Greater than 8H		
ASTM E84 Flame and Smoke	2 ct 890	5 Flame 5 Smoke Class A		

Test reports and additional data available upon written request.

#### February 2014

To the best of our knowledge the technical data contained herein is true and accurate on the date of publication and is subject to change without prior notice. User must contact Carboline Company to verify correctness before specifying or ordering. No guarantee of accuracy is given or implied. We guarantee our products to conform to Carboline quality control. We assume no responsibility for coverage, performance or injuries resulting from use. Liability, if any, is limited to replacement of products. NO OTHER WARRANTY OR GUARANTEE OF ANY KIND IS MADE BY CARBOLINE, EXPRESS OF INPLIED, STATUTORY, BY OPERATION OF LAW, OR OTHERWISE, INCLUDING MERCHANTABILITY AND FITNESS FOR A PARTICULAR PURPOSE. Carboline@ and Carboguard@ are registered trademarks of Carboline Company.



#### For the current Warranty information, visit <u>www.wilo-usa.com</u>

#### As of 1/2015:

#### WILO WATER MANAGEMENT LIMITED WARRANTY FOR WILO FA PUMPS ONE-YEAR WARRANTY FOR CERTAIN ANCILLARY EQUIPMENT

EXCEPT AS EXPRESSLY PROVIDED HEREIN, WILO USA LLC MAKES NO REPRESENTATION OR WARRANTY OF ANY KIND, EXPRESSED OR IMPLIED, WITH RESPECT TO ANY PRODUCTS, PARTS OR SERVICES PROVIDED BY WILO USA LLC INCLUDING, BUT NOT LIMITED TO, THE IMPLIED WARRANTIES OF MERCHANTABILITY AND FITNESS FOR A PARTICULAR PURPOSE, APPLICATION OR USE.

#### LENGTH AND SCOPE OF WARRANTY

WILO USA LLC offers the below limited Warranty against defects in materials and workmanship, for WILO FA Model pumps used in permanent installations in accordance with and subject to all requirements of WILO installation and operation instructions, when such installations are operated under normal conditions pumping wastewater at ambient temperature. Normal conditions specifically include a maximum of 15 equipment starts per hour on constant speed installations or unlimited pump starts per hour on soft start or variable speed installations. Pumps that handle abrasive and/or corrosive liquids are not covered by this warranty unless specifically agreed to, and approved in writing by WILO USA LLC. FA pumps are warranted only for the original application and specific hydraulic conditions.

Motors, electrical control boxes and all other items other than WILO pumps furnished by WILO USA LLC are covered by a Limited Warranty for a period of one (1) year from date of commissioning, or six (6) months after shipment, and are subject to all of the conditions, limitations, and requirements stated herein.

The warranty period starts at either commissioning or six (6) months after shipment, whichever comes first. Commissioning is defined to be the day that the unit is put into service and start up is completed.

#### OBLIGATIONS OF WILO

WILO USA LLC's sole obligation shall be to either repair, modify or replace, at its sole discretion, (a) a defective municipal use FA pump which is received by WILO within five (5) years or a defective industrial use FA pump which is received by WILO within two (2) years after the start of the warranty period that (b) has been inspected by WILO to confirm the existence of a defect.

Municipal and industrial use pumps received within one (1) year of the start of the warranty period shall be repaired at no charge. Municipal pumps received in years two through five (2-5), and Industrial use pumps received in year two (2) of the warranty period shall be repaired at no charge, excluding labor.

FA pumps shipped to WILO for warranty service must be shipped prepaid to WILO, or a WILO Authorized Service Center. Repaired pumps shall be returned to the purchaser freight collect. Electrical Schematics and start-up reports satisfactory to WILO are required from purchaser prior to consideration of any claim under this Limited Warranty.

Commissioning and initial start-up of WILO Model FA Pumps shall be performed by WILO or a WILO Authorized Service Center, and a written start-up report shall be generated by WILO. A copy of the start-up report shall be made available to the purchaser. Should a WILO Model FA Pump require a repair during the warranty period, WILO, or a WILO Authorized Service Center, shall provide re-commissioning of the repaired pump at no charge to the purchaser and issue a new start-up report. Operation of a WILO Model FA pump without an approved start-up shall make any warranty from WILO null and void without written permission from an officer of the company of WILO.

#### **OBLIGATIONS OF PURCHASER**

The purchaser is responsible for all freight and rigging charges for removing pumps from service and delivery of the pumps to and from a WILO Authorized Service Center. The purchaser is responsible for all repair costs that are deemed to be outside of the scope of WILO's warranty. The purchaser should inspect all shipments/deliveries upon receipt. Damaged products should not be accepted, or signed for as "damaged" on the original bill of lading. WILO must be notified immediately of any shipments which were damaged. Upon receipt of delivery from WILO you have a period of 48hrs to declare any missing material listed on the BOL but not received. After this period WILO USA cannot be responsible for claims of missing items after this time.

The purchaser shall connect all WILO provided motor sensors to the control system. Motor sensor control circuitry must be operational at start-up, and at all times. WILO requires any application using variable frequency drives to use load side filters where power cable lengths are in excess of 50 feet.

#### EXCLUSIONS AND EXCEPTIONS

This Limited Warranty excludes damage or wear to products caused by misapplication of product, improper maintenance, accident, abuse, unauthorized alteration or repair, Acts of God, or installation or operation that is non-compliant with WILO installation and operation instructions.

This Limited Warranty excludes normal wear and tear of wear rings, impellers, volutes and heat exchangers and other consumable parts and does not cover any failure caused by lightning, single-phasing, incorrect voltage, other defects or interruptions in the power supply or by splicing the electrical cable between the pump control panel and the pumps.

This Limited Warranty shall only apply to the type of WILO pumps described above, and shall not apply to any WILO pumps, electrical control equipment, or other items furnished which have been repaired by anyone other than WILO or a WILO Authorized Service Center.

 WILO USA LLC
 T + 888-945-6872

 86 Genesis Parkway
 F + 888-945-6873

 Thomasville, GA 31792
 www.wilo-usa.com



# WARRANTY CARD

PROJECT				
Project Name:				
Location:				
Engineer:				
Purchaser:				
Purchase Order Number:				
<u>OWNER</u>				
Owner:				
Contact:	Phone:			
Jobsite Address:				
City:	State:		Zip:	
WILO USE ONLY				
Wilo Project Number(s):				
Equipment: FA Pumps	TR Mixers	RZP	_ Well Pumps	Other
Equipment Model Numbers:				
Serial Numbers:				
Official Date of Start-up:		Warranty:		
Notes:				